TECHNICAL INFORMATION FOR

VERTICAL FLANGE CLIP







VERTICAL FLANGE CLIPS



• High strength vertical flange clip for fixing suspended wire and lighting to steel "C" section purlins.



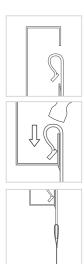


FEATURES

- Gripping barbs for additional purlin purchase.
- Zinc & Yellow Passivated for increased corrosion resistance.
- Material: Pressed steel.
- Fixture may be bolted to clip using larger M6 hole.
- Full batch traceability.

PRODU	YELLOW				
Product Code	Size (mm)	Min. Purlin Gauge (mm)	Max. Purlin Gauge (mm)	Box Qty	Carton Qty
VFC2042	20 x 42	1.5	2.5	100	1800

INSTALLATION	GUIDELINES



Place hook over the vertical flange of the "C" purlin.

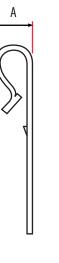
Tap into place with a hammer.

Connect drop wire or chains through the "eye" of the clip.

INSTALLATION DATA

Product Code	Width W (mm)	Height H (mm)	Depth A (mm)	Large Hole Ø (mm)	Small Hole Ø (mm)
VFC2042	20	42	6	6.5	3.0
		*all figures	stated are appr	oximate and for	reference only.

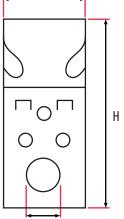
W



Size Ø (mm)

Max Rec. Load (kg)

Rec. Tensile Load (kN) Nrec



Ø6.5mm

